

## ECM CONTEMPORARY DESIGNER ELECTRIC TOWEL WARMER

## General

Provide MYSON ECM CONTEMPORARY DESIGNER electric towel warmer including accessories as scheduled. Contemporary Designer towel warmers, available in 4 sizes, are made of brass tube and fittings in a variety of finishes. The ECM electric towel warmer is ETL approved.

Each ECM towel warmer is constructed with 1-1/2" "D" shaped vertical and 1" oval convex horizontal bars. Integral wall mounting lugs are welded onto the back and an adjustable four point mounting kit in a matching finish is included. The towel warmers are equipped with an ISO 9001 certified PTC smart thermo control element and a back lit on/off rocker switch (Figure 1). Each unit is filled to a precise level with a glycol based heat transfer fluid for optimum convective flow, providing a constant surface temperature. Every unit is factory tested to insure the finest quality product with design temperature output.

**Standard Connection:** single gang box

**Electrical Specifications:** 120 Vac 60 Hz (see below)

Weight: (see below)




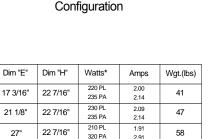
Figure 1

## **Available Finishes:**

Polished Chrome, Polished Nickel, Satin Nickel, Regal Brass, Oil-Rubbed Bronze, White

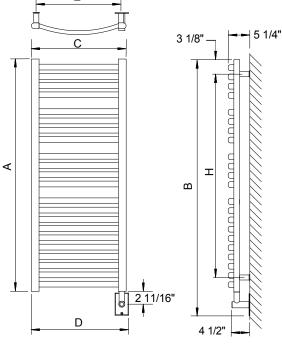






2.91

61



ECM4	47 1/4"	52 3/16"	19 5/16"	19 13
Represents dra	w at steady state	e. Power could be	e higher during w	arm up.

Dim "B"

33 11/16"

33 11/16"

33 11/16"

Dim "C"

19 5/16"

23 1/4"

29 1/8"

MODEL

ECM1

FCM2

ECM3

Dim "A"

28 3/4"

28 3/4"

28 3/4"



Dim "D'

19 13/16"

23 3/4"

29 5/8"

19 13/16"

17 3/16"

40 15/16"

An optional ST01C programmable timer is recommended and available from MYSON.



## Quality certificates













PRO.	JECT	NAME
------	------	------

ARCHITECT:

**ENGINEER:** 

**SUBMITTED DATE:** 

APPROVED DATE:

**APPROVED** 

FFB2016

PL = Plated Finishes PA = Painted Finishes